


LESSON 9 WORKSHEETS 41-44

Bible Story: Food in the Desert, Exodus 16


Trace the word car with your finger. Color the car.





Trace the number 4. Trace the word four with your finger.


Count the number of cars. Color the number 4.



four



Circle the objects which do not belong in the room.



Permission to print copies of this PDF is given only to those who have purchased the materials and are awaiting the arrival of a shipment.

The printed copies and this PDF may not be sold or redistributed.

Count the number of tires on the car.


Color the tires black.

Count the number of windows on the car.

Color the windows yellow.

Count the number of stars on the car.

Color the stars green.

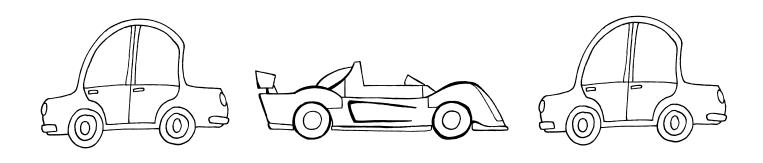



Color or circle the picture that is different in each row.














Use a brown crayon to draw over the dashed lines to form the baskets. Color the rest of the picture.





WORKSHEET 46

Trace the word train with your finger. Color the train.



Trace the number 5. Trace the word five with your finger. Count the number of engines. Color the number 5.



five












Match the socks that belong together.




Count the number of train cars.
Color the train when you are finished.



Name each food on the sheet.

Match the foods that are the same kind.

The student can do this either verbally or by drawing a line.



Follow the maze taking God's people to the Promised Land.

